

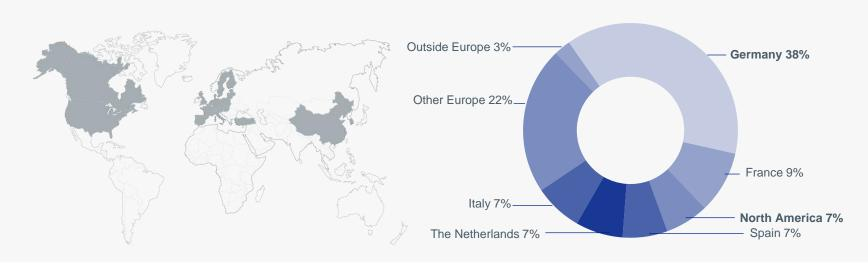




# A European leader in the distribution of special metals



#### 122 distribution centers – 27 countries



**Activity by country** 







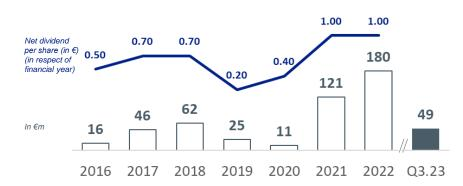
## **Key figures**

#### Sales and % EBITDA



#### **Balance sheet** In €m Non-current assets 281 (incl. goodwill €72m and real estate €128m) 686 Shareholders' equity Net operating WCR 698 (of which inventories €701m) 232 Net debt Provisions, provisions for employee 55 benefit obligations & others 73 Right-of-use Lease obligations

### Net income (Group share) and net dividend per share



#### Operating cash flow and CAPEX







Inzersdorf, Austria (commissioned in 2023)





## **Environmental responsibility**

Governance: operational CSR (Corporate Social Responsibility) committee

Carbon footprint\*: the energy consumption of the Group's distribution centers accounts for 1.2% of the total emissions











Upstream activities **97.8%**Production 94.1%
Transport 3.7%

Group Activities **1.2%**Distribution centers

Downstream activities **1%**Transport

# Promotion of renewable energy / solar panels

- > 8,000 sqm commissioned between 2018 and 2022
- ± 10,000 sqm planed in 2023

# Recycling and circular economy

75% of Group's steel supplies come from recycled steels (manufacturing process with electricity) Systematic recovery and recycling of metal scraps and consumables



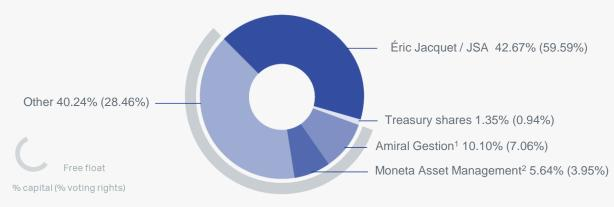




#### Shareholder structure and stock market

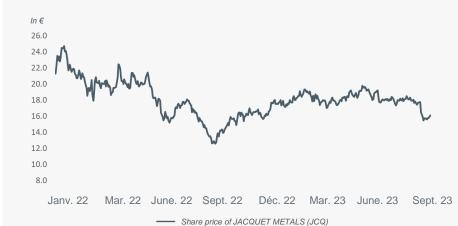
#### Shareholder structure

Éric Jacquet and JSA (which is controlled by Éric Jacquet) held 42.67% of the share capital and 59.59% of the voting rights in the Company.



<sup>&</sup>lt;sup>1</sup>Information dated January 19, 2023. As of September 30, 2023, the Company has not received any additional information. <sup>2</sup>Information dated August 07, 2023. As of September 30, 2023, the Company has not received any additional information.

### Share price of JACQUET METALS (JCQ)



		<b>30.09.2023</b> 9 <u>months</u>
Number of shares at end of period	shares	22,707,209
Market capitalization at end of period	€k	365,586
High	€	20.05
Low	€	15.28
Price at end of period	€	16.10
Average daily trading volume	shares	14,369
Average daily traded capital	€	258,038